





ICE   SANDSTONE   GREYSTONE   CHARCOAL		
PEDESTRIAN PAVERS		
Patio Pave 30 400x400x30mm	31.50	m2
Square Paver 400x400x40mm	35.50	m2
Luxe Paver 600x400x40mm	47	m2
POOL, WALL & STEP CAPPING		
270 Seamless Capping 270x400x <b>30mm</b>	26	Lm
270 4 Sided Seamless Capping 270x400x <b>30mm</b>	26	each
Use as External Corner, Double Sided, Stepping Stone or End Piece		
Retro Bullnose 270x400x40mm	28	Lm
Corners to suit Retro Bullnose 270x400x40mm	28	each
400 Seamless Capping 400x400x40mm	31	Lm
400 4 Sided Seamless Capping 400x400x40mm	31	each
Use as External Corner, Double Sided, Stepping Stone or End Piece		
VEHICULAR TRAFFIC PAVERS		
Square Paver 400x400x60mm	41	m2
ABROLHOS   METRO		
PEDESTRIAN PAVERS		
Square 400x400x30mm	52	m2
Luxe 600x400x30mm	62	m2
Circle Steppers 600, 400 or 250 x40mm	51	each
POOL, WALL & STEP CAPPING	4.5	
270 Seamless Capping 270x400x <b>30mm</b>	45	Lm
270 4 Sided Seamless Capping 270x400x <b>30mm</b>	34	each
Use as External Corner, Double Sided, Stepping Stone or End Piece		
400 Seamless Capping 400x400x40mm	50	Lm
400 4 Sided Seamless Capping 400x400x40mm	38	each
Use as External Corner, Double Sided, Stepping Stone or End Piece		
VEHICULAR TRAFFIC PAVERS	64	m?
Square 400x400x60mm Luxe 600x400x60mm (sold per pallet of 9.12m2 only)	77	m2 m2
Rectangle 200x400x60mm	77	m2
Tactiles 400x400x60mm Off-form 2023 compliant design (Custom thickness possible)	72	m2
Multi Spec Tactiles 600x400x60mm Off-form 2023 compliant design (Custom thickness possible)	77	m2
waiti spec factiles 600x400x60fffff Off-form 2023 compilant design (custom thickness possible)	//	IIIZ
BLUESTONE STEPPER		
Honed Irregular Shape Stepping Stone Approx. 500 - 700x30mm	75	each
DESIGNOPAVE - MONACO   BORDEAUX   SANTORINI   WHITE GRANITO   GREY GRANITO   BLACK GRANITO	O	
Paver 600x300x20mm	65	m2
Capping 600x300x20mm	48	Lm
DESIGNOPAVE - JARRAHWASH   DRIFTWOOD   BEACHWOOD		
Planks 1200x200x20mm	69	m2
Capping 1200x200x20mm	53	Lm








DOMA TRANSPINE		
ROMA TRAVERTINE	0.5	2
French Pattern Paver Sets x 30mm	85	m2
Rectangle Paver 610x305x30mm	94	m2
Capping 610x305x30mm	45	<u>Lm</u>
Lip Capping 610x305x30mm	105	<u>Lm</u>
PRIMO TRAVERTINE		
French Pattern Paver Sets x 30mm	94	m2
Rectangle Paver 610x305x30mm	99	m2
Capping 610x305x30mm	48	Lm
IBIZA TRAVERTINE		
French Pattern Paver Sets x 30mm	99	m2
Rectangle Paver 610x305x30mm	104	m2
Capping 610x305x30mm	48	Lm
ATLANTIS TRAVERTINE		
French Pattern Paver Sets x 30mm	100	m2
Rectangle Paver 610x305x30mm	109	m2
Capping 610x305x30mm	53	Lm
ARCTIC MARBLE		
	99	m2
Rectangle Paver 610x305x30mm	48	
Capping 610x305x30mm	40	Lm
OCEAN BLUESTONE		
Paver 600x300x25mm	76	m2
Capping 600x300x25mm	41	Lm
HAWAIIAN SWIRL   EVEREST   WHITE QUARTZ   COPPER   KNAPPED ICE		
Face Panels	97	m2
Corner Pieces	16	each
OTHER ITEMS AND SERVICES		
Paving Join Grout Powder 20kg bag sweep in and wet to set anti weed / ant deter gel	20	each
Pool Skimmer Lid Kit 305x305mm stainless base, lid, key and stone insert. Coral/Quartz	385	each
Pool Skimmer Lid Kit 305x305mm stainless base, lid, key and stone insert. All Others	399	each
Stone Adhesive Tube 660ml stone to fibre glass, hardboard or stone surfaces	15	each
Adhesive Tube Gun canister style to dispense adhesive	15	each
Part Pallet Build for under half pallet orders strap, labour & bag cost	15	each
Metro/Outer Delivery to verge. Min Cost \$125/\$145. 3 Pallets \$150/\$180. 4 or more pallet loads.	40/50	each
Pallet Bond refund processed on return by client to Freo Stone with invoice #	40/30	each
All deliveries are to verge only and not beyond, to avoid property damage regardless of owners permission		
and the state of the second second second property durings regulated by owners permission		

Sizes are approximate and no works should be started without your specific stone purchase in hand Freo Stone products are sold to order with notice by full piece, set, carton, bag or box nearest to units required SEALING Stones can be damaged by some sealers and the bulk of our range we do not recommend sealing at all Please seek advice from our team or website to avoid damaging your stone by trusting generic labelling Prices are ex Bibra Lake factory and outside Perth Metro Delivery may require extra packaging at extra cost Prices are inc G.S.T. subject to change at any time and seeking a recent valid quotation is advised

APR24RP



# like concrete, but classy...







Your outdoor space deserves to be different...

## W.A. Made... coastal comfort



lce



Sandstone



**Greystone** 



**Abrolhos** 



Charcoal



Metro

### **Available in**







RECTANGLE
PAVER
SIZE 400 x 200mm
THICKNESS
60mm (Abrolhos &
Metro only)



MULTI SPEC TACTILE PAVER

**SIZE** 600 x 400mm **THICKNESS** 30, 40, 50 & 60mm

H.A. TA

HAZARD
TACTILE PAVER

**SIZE** 400 x 400mm **THICKNESS** 30, 40, 50 & 60mm



DIRECTIONAL TACTILE PAVER

**SIZE** 400 x 400mm **THICKNESS** 30, 40, 50 & 60mm



Pave Set - Sweep in and "wet to set" join powder.

Ensuring low maintenance whilst maintaining a classy finish with genuine pavers, not site poured imitations.

Allowing easy paver removal for:

- access to water pipes & wires
- fence / patio post installations
- garden design changes
- extreme stain paver swaps
- colour matching old selections







**SEAMLESS CAPPING** 

**SIZE** 400 x 270mm THICKNESS 30mm







Internal Corner



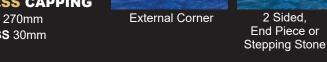
**270 4 SIDED SEAMLESS CAPPING** 


**SIZE** 400 x 270mm THICKNESS 30mm





End Piece or





**SEAMLESS CAPPING** 

**SIZE** 400 x 400mm **THICKNESS** 30mm






Internal Corner




**400 4 SIDED SEAMLESS CAPPING** 

**SIZE** 400 x 400mm THICKNESS 30mm

Use also for



**External Corner** 



2 Sided, End Piece or Stepping Stone



**RETRO BULLNOSE CAPPING** 

**SIZE** 400 x 270mm **THICKNESS** 40mm





## Freo Skimmer Lid Kits... a superior finish



More attractive, central keyhole to avoid edge chipping.



Marine grade stainless steel, to suit most Freo Stone Pavers.



Compliant with Australian Pool Safety Standard 1926.3 2010.



Order to be delivered with your Pool Capping Kits.









## Travertine & Marble... a genuine slice of Europe



RECTANGLE PAVER

SURFACE Honed then tumbled SIZE 610 x 305mm
THICKNESS 30mm



## FRENCH PATTERN PAVERS

SURFACE Honed then tumbled SIZE Consisting of 203 x 203, 406 x 406, 406 x 203, 610 x 406mm THICKNESS 30mm (not available in Arctic)



### CAPPING

SURFACE Honed then tumbled SIZE 610 x 305mm
THICKNESS 30mm



## ROMA OVERHANGING LIP CAPPING

SURFACE Honed then tumbled (Tumbled natural cored edges.)
SIZE 610 x 305 x 80mm
THICKNESS 30mm





Quality stone cut from Europe's best quarries.



Lightly textured surfaces providing grip and comfort.



Can be easily installed onto a sand base.



Stunning variations of colour throughout each project.



**ROMA** 



72

**PRIMO** 





ARCTIC MARBLE





**ATLANTIS** 





PAGE 5

## DesignoPave... non-slip porcelain pavers

Non-slip surface and no sealing required.

Lay straight onto sand, cracker dust, concrete or plastic pedestals.

Strength far superior to stone of even greater thickness.

Realistic durable alternatives to natural timber and granite.

CAPPING SIZE 600 x 300mm THICKNESS 20mm



JARRAHWASH Paving or Capping SIZE 1200 x 200mm THICKNESS 20mm



**BEACHWOOD**Paving or Capping
SIZE 1200 x 200mm
THICKNESS 20mm



**DRIFTWOOD**Paving or Capping **SIZE** 1200 x 200mm **THICKNESS** 20mm



BORDEAUX
Paving or Capping
SIZE 600 x 300mm
THICKNESS 20mm



MONACO
Paving or Capping
SIZE 600 x 300mm
THICKNESS 20mm



Paving or Capping SIZE 600 x 300mm THICKNESS 20mm



WHITE GRANITO
Paving or Capping
SIZE 600 x 300mm
THICKNESS 20mm



GREY GRANITO
Paving or Capping
SIZE 600 x 300mm
THICKNESS 20mm



Paving or Capping SIZE 600 x 300mm THICKNESS 20mm

## Ocean Bluestone... a grey with attitude



## Stone cladding... bringing walls to life



**EVEREST SIZE** 600 x 150mm



**COPPER SIZE** 600 x 150mm



KNAPPED ICE SIZE 495 x 160mm



HAWAIIAN SWIRL SIZE 600 x 150mm



**DESERT SIZE** 600 x 150mm



WHITE QUARTZ SIZE 600 x 150mm



Pre-cut corners are available for all colours

The beauty of natural stone is it's variation in colour.
Visit our sites to see current tones.

Photos above indicate approx 600mm x 600mm section.




## **Bluestone... natural steppers**



Honed surface SIZE Various approx. 500 - 700mm THICKNESS 30mm





## **Commercial... high-end spec solutions**

10 other colours available for commercial quantity projects.















MULTI SPEC TACTILE PAVER

**SIZE** 600 x 400mm **THICKNESS** 30, 40, 50 or 60mm

800mm

600mm

400mm

Suitable for a range of applications.

### **Freo Stone Paving Perth**

North



GREENWOOD
Display and Stock Centre
29 Canham Way
Greenwood W.A.

South



BIBRA LAKE
Manufacturing Facility, Full Scale
Display and Stock Centre
139 Barrington Street

Bibra Lake W.A.



### high tech... high quality

Freo Stone Paving utilises robotic technology to maintain a superior level of quality throughout its manufacturing operations. Combining this with only the highest grade raw materials and an experienced team, had resulted in the brand becoming the designers' popular choice Australia wide.

CUSTOMER SERVICE 08 9418 8404 info@freostone.com.au



Free mobile design and sample units to your Perth metro site or office

## for more ideas visit freostone.com.au

















### PROJECT PROCESS TIPS FOR AN OPTIMUM RESULT

page 1 of 2

### **TIPS SUMMARY**

Read your delivery date email and save the date to phone calendar.

Leave stone for installer to cart into site as and when needed.

Leave work area free and clean until completion to avoid damage or delay.

Never use sand for join filling.

Use a "wet to set" join powder/gel.

Engineered pavers - do not leave pallets unwrapped and do not stack pavers - permanent hydration stains may occur.

Only seal if required and use only the products recommended in the table overpage to avoid damage.

Sealing is for experienced professionals and DIY is not recommended.

### **TIPS IN MORE DETAIL**

### **DELIVERY TO SITE**

Once your payment is processed our scheduling team will produce or prepare your pallets and allocate a **delivery date**. This **date will be emailed to you** on your final receipt and can only be changed with 7 days noticed to avoid double charges by freighters who have committed drivers income to that booking. Your site is best loaded than not, as a rule. We are unable to advise what time of day between 7am & 7pm for delivery or contact freighters when driving. Please set a **reminder in your phone calendar** to ensure your site verge remains clear for set down of the number of pallets on your invoice. Pallet space required is 1.2m x 1m per pallet or crate. Then await arrival of installers to use their experience to cart the stone in a safe manner as needed to avoid chipping, damages or placement in the way of their work process.

### **DURING INSTALLATION**

Whilst half finished works may look safe enough to walk on or touch, you may actually damage the installers alignment, levelling, fixing or grouting process. Please leave the work area free from foot traffic, mats, carpets, steel, water or any items which may rust, damage, stain or upset the products or workmanship. Only on completion and curing confirmation from the installer can the project be accessed, admired and enjoyed. Like anything, prevention is better than a cure.

### STONE JOIN FINISHING

Next to concrete restraining of loose edges, join filling is one of the most important components of any paving project. Filling joins (the gaps between the stones) provides long term durability of your floorspace and help hold the paving firmly in place. Joins are never for drainage, all paving should be installed with a fall to ensure water runs away to various drainage points and is never allowed to puddle on the stone.

Yellow or "washed" white sand is never to be used for join filling. Besides holding unwanted moisture around the edges of stones when wet, these sands can allow seeds to land and grow into weeds. These seeds often travel in the breezeand can shoot down roots in any sand. Most weeds do not actually begin under the paving and despite myths about placing materials under the paving to reduce weeds, the joins on the surface are actually where the issue can be.

Washed white sand may look good on the first day but it is all down hill from there. Do not use it, there is an alternative. At a similar cost to troublesome sand, bagged join powders are a far superior solution that actually expand and set firmer than sand once wet and set. Weeds struggle to anchor to these fillers, moisture runs over them and pavers can still be removed and replaced as needed for future works or additions of pipes, wiring or fences. These powders work very well when installed correctly and maintained by topping up any joins that require it post heavy cleaning or modification works for example.

These powders simply sweep in and are vibrated deep into the joins using a carpet under a compactor or other means. Then a final neat sweep in (leaving no powder on the surface) and misting from above with water a few times over 30 minutes will set the fill powder to a gel or biscuit like firm join. Not all join grout powders perform well over time. The most popular and successful join grout powder with our stone is listed below as an example.

PAVE SET by adbri (available at Freo Stone Paving and used successfully in all of our displays). PAVE-LOK is another.

End Page 1 of 2 - See overpage for Sealing and Care







### PROJECT PROCESS TIPS FOR AN OPTIMUM RESULT

page 2 of 2

### **SEALING IF REQUIRED**

### Many sealers can actually damage stone. Seal only if required using Freo Stone Paving Approved Sealers.

The stone itself is durable and sealing does not make it any more so. Sealing may simply make some mess easier to clean.

The sand, leaves, food or other items will still land on the surface and make it dirty, but a sealer may make it easier to remove. Sealing is about the environment the stone is in, not the stone itself. The same stone may be subjected to no mess at one site and many messy factors at another. Some choose to see what their stone is subjected too for a while first and then engage a cleaning and sealing professional if needed. Some are aware the area will be subject to mess and will seal from the start.

No Sealer is better than the wrong sealer. We can help with dirty paver solutions. We can't help damage from the wrong sealer. Below we offer a guide developed through years of experience and feedback with our stones. A guide we follow for our own sites and homes.

Paver Type	Standard Finish (Natural to light sheen)	Enhanced Finish (Darkened to wet look)	
Coral Range	Bondall Paving & Concrete Sealer Matt Finish		
	Available @ Freo Stone Paving	NOT RECOMMENDED	
	Spirit Seal Natural Paving Sealant		
	Available @ PC Coatings 0419 951 657		
	CCS Streetscape		
	Available @ CPC&S 0404447299		
Quartz Range	Bondall Paving & Concrete Sealer Matt Finish	CCS Hi-Build	
	Available @ Freo Stone Paving	Available @ CPC&S 0404447299	
	CCS Streetscape		
	Available @ CPC&S 0404447299	CCS Stainblock	
	Q-Coat Water-Based	Available @ PC Coatings 0419 951 657	
	Available @ PC Coatings 0419 951 657		
Ocean Bluestone	CCS Streetscape	CCS Stain Block	
	Available @ CPC&S 0404447299	Available @ CPC&S 0404447299	
	Spirit Seal Natural Paving Sealant	CCS Stainblock	
	Available @ PC Coatings 0419 951 657	Available @ PC Coatings 0419 951 657	
Travertine	DO NOT SEAL		
DesignoPave - StoneDek	DO NOT SEAL		

Further technical sealer information is available @ www.bondall.com.au and www.concretecoloursystems.com.au

## We highly recommend any sealing required be undertaken by an experienced professional. Inexperience can ruin your valuable investment in many ways.

Application of the wrong sealer (there are many) can actually damage your stone long term to an irreversible state. Use only what we have recommended, not "all purpose" sealers regardless of what packaging says they are for.

The wrong sealer or overapplication of any sealer can result in a very slippery surface.

Any invisible moisture or visible micro debris will be trapped under any sealer if the area is not prepared correctly. Paint preparation and application methods vary from stone to stone and project to project.

Sealing really is not for the DIY list. Use an experienced professional to be safe.

### **GENERAL CARE**

**Avoid scratching.** Like any stone, scratch it hard enough with something harder and it will mark. Keep this in mind when furnishing or moving objects.

High Pressure Water. Any cleaning is best completed dry first with a broom, then spot cleaning any stains. As tempting as high pressure cleaning may be, focus the spray (at a distance of 30cm on wide spray as a guide for most pressures) only at the stone face itself, not joins. Acid is not to be used freely and may eat or etch your stone or joins in most instances, regardless of how diluted.

Prevention focus. If for any reason your projects edge restraints or joins show any signs of movement or cracking over time, ensure they are solidified or filled again immediately. If there is any room for stone to move, the surrounding stones may follow and spread creating weak points.